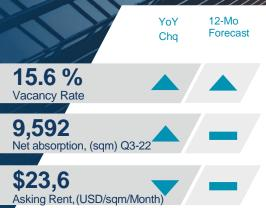
MARKETBEAT **BUENOS AIRES**

Office Q3 2022



Corresponds to the average market asking price.

YoY

Chg

12-Mo.

Forecast

ECONOMIC INDICATORS Q3 2022





78.5 % Inflation index YTD(*)

Source: National Institute of Statistics and Censuses (INDEC) (*) Corresponds to the month of September 2022

MARKET OUTLOOK:

For the first time since de pandemic crisis, the office market shows, a significant recovery, which is reflected in net absorption indicator for the third trimester of the year. The dynamism between submarkets continues, this generates internal volatility, but not as much as seen in previous guarters. The return to the offices with a hybrid modality is what most companies are adopting. This translates into a reduction or vacated surfaces and occupation of new, high-quality featured spaces. Although this movement is seen, the market shows stability in the average vacancy rate, which only suffered a slight drop of 0.3 percentage points, and in the average asking price, which closed the guarter at 23.6 USD/sgm/month, showing a slight decrease compared to the previous period.

SUPPLY AND DEMAND:

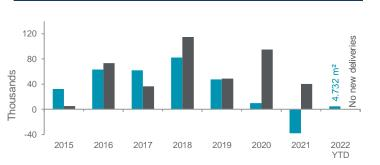
Net absorption for the guarter was of 9,592 sgm. The largest number of occupied meters was in premium products, which shows a clear tendency of companies to take a leap in quality (fly-to-quality). The biggest market movement was perceived again in the "non-CBD" area, that is, outside the traditional business sector, where 7,732 sqm of offices and only 395 sqm were vacated. In contrast, very few rental operations and vacancies took place in the traditional business area. Except for the Catalinas-Plaza Roma submarket, where 2,654 sqm were occupied and 1,053 sqm vacated.

PRICING:

The variation in the average asking rent of class A offices was not significant, with a drop of only 0.6 USD/sgm/month compared to the previous quarter. Even the variations within the submarkets were not significant: in no case did it exceed the difference of one US dollar.

The Libertador CABA submarket continues to be the most appreciated in the class A office market, with an average asking rent of 29.2 USD/sqm/month.

SPACE DEMAND / DELIVERIES



OVERALL VACANCY & ASKING RENT



USHMAN &

MARKETBEAT **BUENOS AIRES**

Office Q3 2022

ECONOMIC OUTLOOK

The Argentine economy shows a macroeconomic disparity that limits the sustainability of growth. The fiscal deficit shows a reduction compared to 2020, mainly because of the decrease in consuming, related to the appeasement of the crisis of COVID-19 and the context of international rise in prices of the basic products. However, it remains high and the monetary issue to finance it has contributed to accelerating the rate of inflation, which in August 2022 reached 71% per year, and in September 78.5%.

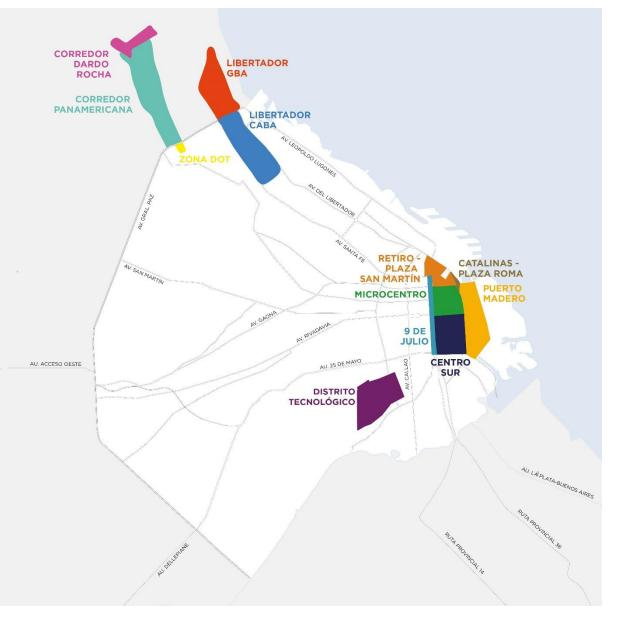
After the private debt restructuring in 2020, during the first months of 2022 an agreement was made with the IMF (International Monetary Fund) for a new Extended Facilities Program (EFF, for its acronym in English). This program allows the country to postpone its debts with the agency, strengthen its reserves in the short term, and reduce the monetary financing of the deficit.

FUTURE OUTLOOK

The office market remains, for the fourth consecutive guarter, with 243,718 sgm under construction. Given the reactivation of the market during this guarter, there are significant advances and intentions to finish the projects under construction. Although the uncertainty generated by the national economic recovery, and the global situation, makes it difficult to calculate the completion of developments, some will be delivered during the first half of 2023, while the rest do not have a scheduled date still.

Because speculation continues around future demand of office spaces and the use that companies will give them, no new projects entered. Given the volatility of occupations and vacancies, it is expected that the definition of new projects will be postponed. The proposed area continues to be of 729,095 sqm. It is not yet known whether some of these projects will change their target (to residential or commercial, for example), since this will depend on demand conditions and economic events of the country.

OFFICE MAP WITH SUBMARKETS DIVISION / BUENOS AIRES / ARGENTINA



CUSHMAN &

MARKETBEAT

BUENOS AIRES

CUSHMAN & WAKEFIELD

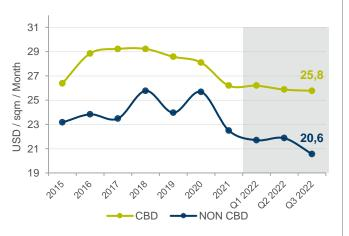
Office Q3 2022

MARKET STATISTICS (*)

SUBMARKETS	INVENTORY CLASS A	NUMBER OF BUILDINGS	AVAILABLE AREA(sqm)	VACANCY RATE(%)	YTD NET ABSORPTION TO DATE(sqm)	UNDER CONSTRUCTION(sqm) (*)	PROJECTED (sqm) (*)	RENTAL PRICE ASKED CLASS A (USD/sqm/month)	RENTAL PRICE ASKED CLASS B (USD/sqm/month)
Catalinas-Plaza Roma	351,005	13	55,255	15.70	2,350	44,225	236,401	29,1	17,9
Puerto Madero	248,421	15	42,849	17.20	-4,914	-	30,300	25,7	16,9
Microcentro	111,665	6	23,869	21.40	4,521	17,000	-	22,3	12,8
Retiro-Plaza San Martín	55,280	4	8,372	15.10	-670	32,400	-	26,3	17,2
9 de Julio	73,986	6	9,130	12.30	243	-	-	22,5	15,4
Centro Sur	64,943	3	5,783	8.90	-	-	37,900	14,0	10,4
CBD	905,300	47	145,258	16.0	1,530	93,625	304,601	25,8	15,1
Corredor Panamericana	256,621	24	74,174	28.90	-7,953	37,287	122,435	19,1	15,7
Corredor Dardo Rocha	-	-	-	-	-	-	-	-	20,0
Zona Dot	77,298	5	4,882	6.30	3,528	-	80,831	24,9	19,0
Libertador GBA	95,706	10	7,843	8.20	-2,154	31,854	74,828	26,7	20,7
Libertador CABA	72,426	2	5,481	7.60	7,275	19,000	39,400	29,2	21,4
Distrito Tecnológico	209,952	14	14,916	7.10	140	4,636	107,000	20,7	10,4
NON CBD	712,003	55	107,296	15.1	836	150,093	424,494	20,6	19,1
TOTAL BUENOS AIRES	1,617,303	102	252,544	15.6 %	4,732	243,718	729,095	24,2	16,2

(*) Corresponds to profitable area according to available information.

ASKED RENT (USD/ sqm /month) CBD / NON-CBD



NEW INVENTORY (sqm) PROJECTED SURFACE (sqm)



CAROLINA WUNDES

Market Research Coordinator +54 9 15 6192 3010/ carolina.wundes@sa,cushwake.com

JOSÉ VIÑAS

Director - Brokerage +54 11 3900 0138 / jose.vinas@sa.cushwake.com

cushwakeargentina.com

CUSHMAN & WAKEFIELD RESEARCH PUBLICATION

Cushman & Wakefield (NYSE: CWK) is a leading global corporate real estate services firm that delivers exceptional value to both real estate owners and occupants. Cushman & Wakefield is one of the largest real estate services firms with approximately 50,000 employees in 400 offices and in 60 countries. In 2021, the company had revenue of \$9.4 billion through its main service lines; project management, property and facilities management, rentals, capital markets, valuation, advisory services among others. For more information visit www.cushmanwakefield.com or follow @CushWake on Twitter.

©2022 Cushman & Wakefield. All rights reserved. The information contained within this report is compiled from multiple sources believed to be reliable. This information may contain errors or omissions and is presented without warranty or representation as to its accuracy.